

How to Instructions (Trade Contractor)

City of Dallas Permits and Inspections Online

Revised 3/29/2012

How do I Login?

https://developdallas.dallascityhall.com/

Key in your Username and Password then click Sign In.

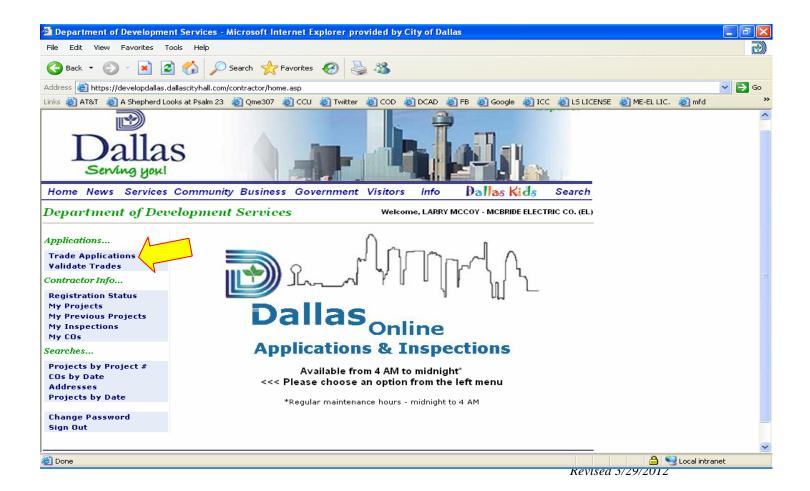




How do I apply for a Permit Online?

The following are instructions for if you will PAY for a permit. If you are VALIDATING onto a general contractor's master permit, these instructions will not apply. **IMPORTANT:** Before you click on Trade Applications for a new permit, be sure to do a *Search* by Addresses to ensure that a permit is not already open. This will help prevent duplicate permits.

1. Click on Trade Applications



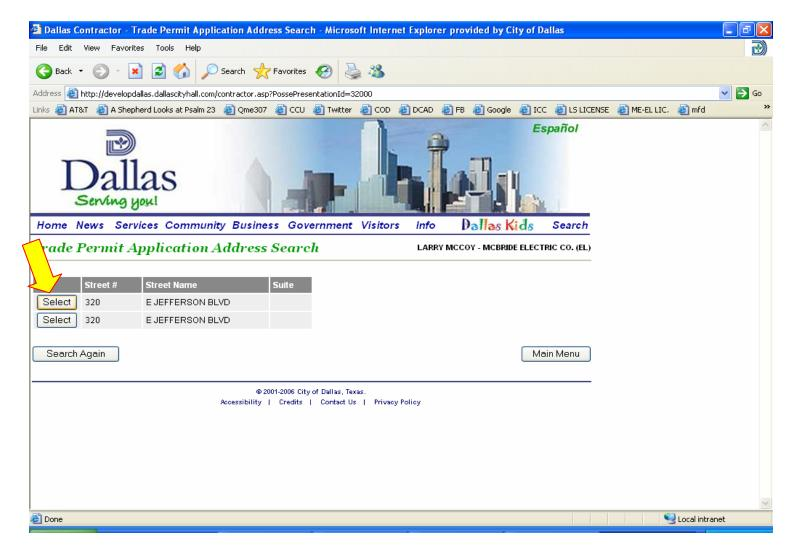
2. Click on your TRADE over to the right of the screen.

Dallas Contractor - Permit Application Instructions - Microsoft Internet Explorer p	provided by City of Dallas	_ 7 🛛
File Edit View Favorites Tools Help		2
🕝 Back 🔹 🕥 👻 😰 🏠 🔎 Search 👷 Favorites 🤣 🍓 🍇		
Address 🕘 https://developdallas.dallascityhall.com/applicationinstructions.asp		💌 🔁 Go
Links 🙋 AT&T 👸 A Shepherd Looks at Psalm 23 💰 Qme307 💰 CCU 👹 Twitter 👹 COD 👹	DCAD 💩 FB 👩 Google 👩 ICC 👩 LS LICENSE 💩 ME-EL LIC. 👩 mfd	»
Dallas Serving you!	Español	
Home News Services Community Business Government Visitors	Info Dallas Kids Search	
Permit Application Instructions	LARRY MCCOY - MCBRIDE ELECTRIC CO. (EL)	
Trade Permit		
If you are applying for a new trade permit then click on the appropriate link. You	Electrical (EL)	
will be asked to provide the address where the work is taking place.	Elevator (EV)	
After you have submitted your permit application, any applicable review or permit fees can be paid online or at any permitting substation.		
Building Trade Permit Update The Building trade permit is no longer available for online applications. Please submit all Building trade permit applications to Building Inspection located at 320 E. Jefferson Blvd., Room 118. We apologize for any inconvenience.		
Helpful Links		
Building Inspections General Information		
Building Inspections Frequently Asked Questions		
Main Menu		
© 2001-2006 City of Dallas, Texas.		*
🙆 Done		anet

3. Key in address in the **House #**, and **Street** fields only then click **Search**.

🗿 Dallas Contractor - Trade Permit Application Address Search - Microsoft Internet Explorer pro	vided by City of Dallas	_ 7 🛛
File Edit View Favorites Tools Help		
🚱 Back 🝷 🕥 - 💌 😰 🏠 🔎 Search ravorites 🤣 👹 🦓		
Address 🕘 http://developdallas.dallascityhall.com/contractor.asp?PossePresentation=TradeApplicationAddressSearch		💌 🄁 Go
Links 🗃 AT&T 🗃 A Shepherd Looks at Psalm 23 👼 Qme307 🗃 CCU 👹 Twitter 👼 COD 👹 DCAD 👹 FB	। 🙋 Google 👸 ICC 👹 LS LICENSE 👹 ME-EL LIC. 👹 mfd	»
		<u>^</u>
Where is the work going to take place? If you know the address then you can type it in below, and if more than one address matches what you typed then you will be able to choose the correct one from a list. On the other hand, if you already have a permit number for the address		_
then you can type that in instead.	If the street includes a	
Note: mandatory fields are labeled in bold .	direction - North, East, South,	
Search for an Address by Address Information	West, DO NOT TYPE IT	
Note: Please enter an exact House #, or the Hundred Block, and a Street	OUT. Please use the following	
Name. The Street Name requires at least three characters, the pre-direction (if applicable), and leave off the street type, i.e. 320 E JEFFERSON.	format with NO PERIODS:	
Mandatory fields are labeled in bold.		
House #: 320 (must match exactly)	E Jefferson	
- OR -	LJenerson	=
Hundred-Block: (for example, 11300)	Do not tuno ST AVE DI VD	
	Do not type ST, AVE, BLVD,	
Street: E Jefferson (minimum 3 characters)	DR, LN, etc. at end of address.	
Suite:		
Search for an Address by Permit #		-
Type in the permit # exactly as it appears on the permit. If a match is found, the address on the permit will be used on the application.		
Permit #: (must match exactly)		
Search!	Main Menu	~
Done		inet

4. Click Select to choose the address.



5. Key in the following fields:

🚰 Dallas Contractor - Trade Permit Applic	ation - 0909093015	- Microsoft Internet Expl	orer provided by	City of Dallas		_ 7 🛛
File Edit View Favorites Tools Help						
🚱 Back 👻 🕥 👻 📓 🏠 🔎	Search 🤺 Favorites	😔 头 🍪				
Address 💩 http://developdallas.dallascityhall.com/c						🖌 🄁 🗠
Links 🗃 AT&T 👸 A Shepherd Looks at Psalm 23	🕘 Qme307 🙆 CCU 🧯	🙆 Twitter 🛛 🙆 COD 🏾 🙆 DCA	AD 🙋 FB 🍯 Goo	igle 💩 ICC 💰 LS LICENS	5E 🍯 ME-EL LIC. 🔞 mfd	»
Form						<u>^</u>
Property						
Street Address		DCAD Info				
View 320 E JEFFERSON BLVD		Go				
Status: New Web Application	Application Date: Se	p 9, 2009				
Applicant	Contractor					
LARRY MCCOY	MCBRIDE ELECTRIC 2550 MANANA	: CO.				
	DALLAS, TX 75220 972/721-1199					
Please pick a category that best describes the PRIVATE		ways PRIVATE				
Work Description:			4			
(none)		~	<u> </u>	<mark>lic</mark> k drop-dow	/n to choose V	Vork 📃
Description of Proposed Project:			Koy in or	w additional i	nfo not on dron	
				ly additional i	nfo not on drop	
Land Use: (none)		Click drop-d	lown to ch	oose Land Us	e	
Project Cost						
Remodel:	Kev in dollar	amount of job v	alue			
Job Value: \$0						
Primary Trade						_
There are no additional information fields n Type	equired that specifical	iy pertain to the EL trade.	•			
Electrical (EL)						
Secondary Trades						
Note on web permit applications: Only Build	dina Permits may hav	e additional subtrades				
	ung Permits may nav	e additional subtrades.				
Documents Please look at the checklist for a complete list of accompany this permit application.	of documents that must					
Documents that cannot be submitted online m						
any permitting substation. Please print this pay such documents as the top page.	ge and include it with					
<u>Click here to view the checklist.</u>						
Subject Comments						
No documents have been uploaded for this p	ermit annlication					
Add Document						
	Click button					
Building Inspection Debartment 32	.u E. Jefferson Dallas, T(exas 75203 214/948-4480				
				Main Menu		
<u></u>					\$	<u>~</u>
😢 Done	(A During Field		1 House to the standard sector		Cocal intra	
🛃 start 🔰 😂 🖨 🙆 🚳	K Posse 5.5.1.0:	🕒 Inbox - Microso 🕎	How to Instruct	Document2 - Mi	💣 Dallas Contract 🤇	9:42 AM

6. Click **Pay Fees Now** then pay for your permit using a credit card.

Dallas Contractor - Success Confirmation - 0909093015 - Microsoft Internet Explorer provided by City of Da	ıllas	_ @ 🛛
File Edit View Favorites Tools Help		2
🚱 Back 🝷 🕥 🔺 😰 🏠 🔎 Search 🤺 Favorites 🚱 👹 🖓		
Address 💩 http://developdallas.dallascityhall.com/contractor.asp?PossePresentation=TradePermitApplicationConfirmation&PosseObjectId=	=53710068	💌 🄁 Go
Links 👸 AT&T 👸 A Shepherd Looks at Psalm 23 👸 Qme307 👸 CCU 👸 Twitter 👸 COD 🍪 DCAD 👸 FB 👸 Google 🧔	🖞 ICC 💰 LS LICENSE 💰 ME-EL LIC. 💰	mfd »
Dallas Serving your	Español	~
Home News Services Community Business Government Visitors Info Dallas Kid	8 Search	
Success Confirmation - 0909093015 LARRY MCCOY - MCBRIDE EL	LECTRIC CO. (EL)	
Information Thank You! Your application was successfully received. Your Project # is 0909093015		
A fee amount of 60.00 is required to complete this part of the application process. Pay Fees Now!		
Or pay in person by visiting the Oak Cliff Municipal Center at 320 E. Jefferson Blvd., Room 118.		
	Main Menu	
© 2001-2006 City of Dallas, Texas. Accessibility Credits Contact Us Privacy Policy		
	\$	-lishus sh
	Sector Se	al intranet



How do I Validate a Trade Online?

If you are VALIDATING onto a general contractor's master permit, these instructions will apply. **IMPORTANT:** Before you click on Validate Trades, be sure you have the general contractor's permit number or do a *Search* by Addresses to get the permit number.

- 1. Click on Validate Trades
- 2. Key in the general contractor's permit number and click Search!
- 3. Make a selection under Work Description
- 4. Click on Validate Me



How do I Print My Permit from the Web?

- 1. Once you are logged in successfully, go to My Projects
- 2. Click the VIEW button next to the address you want to print out
- **3.** Click on the blue underlined permit number (<u>01234567890</u>) located under **Details**
- 4. Click on the **Documents** tab
- 5. Click **VIEW** button again
- 6. This will generate a list (if applicable). If there is more than one choice to select from, click the last one on the list
- 7. This will open Adobe Reader and you should be able to print out your permit





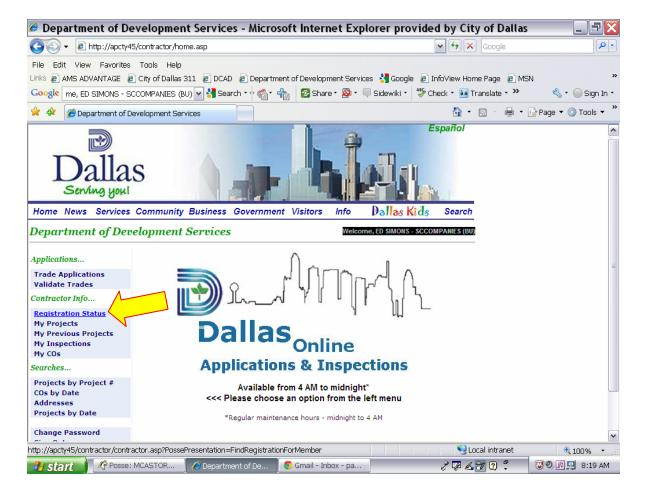
How do I Request an Inspection Online?

- 1. Once you are logged in successfully, go to My Projects
- 2. Click the GO button next to the address you want inspected
- 3. Choose date for inspection
- 4. Click the down arrow to choose the inspection type
- 5. If you need the inspector to have any additional info, type it in under **Special Instructions**
- 6. Click Complete Request



How do I add Members?

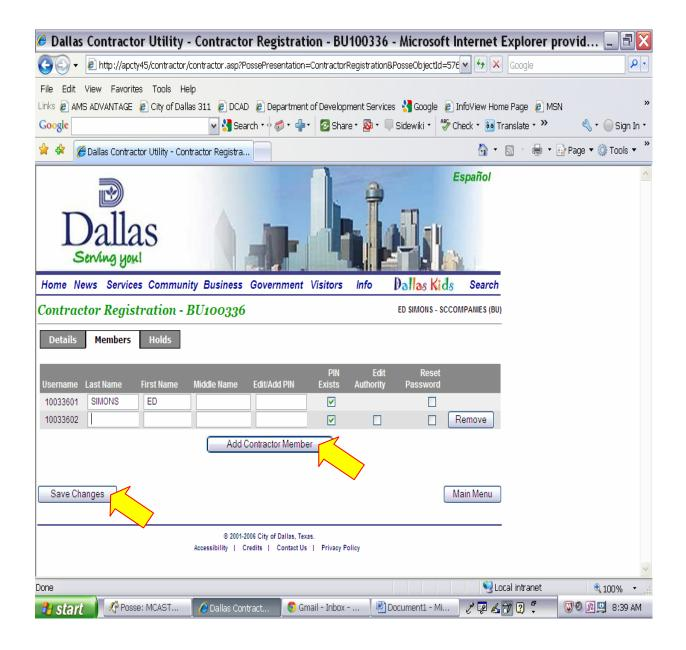
1. Click on Registration Status



2. Click on the Members tab

🕖 Dallas Contractor Utility - Contractor Registration - BU100336 - Microsoft Internet Explorer prov	id 💶 🗖 🔀
🚱 🗸 🖉 http://apcty45/contractor/contractor.asp?PossePresentation=ContractorRegistration&PosseObjectId=576 🗸 🔄 Google	P •
File Edit View Favorites Tools Help	
Links 😰 AMS ADVANTAGE 🙋 City of Dallas 311 👔 DCAD 🙋 Department of Development Services 🔧 Google 👩 InfoView Home Page 🖉 MSN	»
Google ED SIMONS - SCCOMPANIES (BU) 🔽 🚼 Search 🔹 🎼 🙆 Share * 👰 * 💭 Sidewiki * 🏶 Check * 🗟 Translate * »	🔦 🔹 🔵 Sign In 🔹
😭 🏟 🍘 Dallas Contractor Utility - Contractor Registra 🔤 👘 🖓 Pa	ige 🔻 🍈 Tools 👻
Dallas Serving you!	^
Home News Services Community Business Government Visitors Info Dallas Kids Search	
Contractor Registration - BU100336 ED SIMONS - SCCOMPANIES (BU)	
Details Members Holds Status: Active Fees: None	
Registration Type: Building (BU) Contractor: SCCOMPANIES 8214 WESTCHESTER 850 DALLAS, TX 75225 214/365-4633	III
Contractor Email:	
Edit Contractor Details	
CO Number: Home Office Form on File:	
Expiration Dates Nearest Expiration Date: Mar 9, 2012 Registration with City Expires: Mar 9, 2012	~
javascript:PosseSubmitLink('contractor.asp?PossePresentation=ContractorRegistration&PosseObjectId=: 92Local intranet	€ 100% ▼
🤳 start 🔰 🖉 Posse: MCAST 👔 🥭 Dallas Contract 🛛 😒 Gmail - Inbox 🛛 🖻 Document1 - Mi 🛛 🧷 🐼 🐼 😨 🖡 🤍	0 🖻 🛄 8:38 AM

- 3. Click on Add Contractor Member.
- 4. Enter last name, first name, and a 4 digit pin.
- 5. Then click on Save Changes.





Still Need More Help?

Call Center: (214) 948-4480

