Memorandum

DATE January 9, 2015



To Honorable Members of the Quality of Life & Environment Committee: Dwaine R. Caraway (Chair) Sandy Greyson (Vice Chair), Adam Medrano, Rick Callahan, Carolyn R. Davis, Lee M. Kleinman

SUBJECT Department of Code Compliance

On Monday, December 8, 2014, a portion of the Department of Code Compliance briefing was presented to the Quality of Life & Environment Committee. The Committee requested that the briefing be placed on the first meeting in January 2015 to allow for the whole briefing to be received.

On Monday, January 12, 2015, the remainder of the briefing will be presented.

The briefing and additional information requested at the last meeting are attached for your review.

Please contact me if you have any questions.

Assistant City Manager

Attachment

c: Honorable Mayor and Members of the City Council A.C. Gonzalez, City Manager Warren M.S. Ernst, City Attorney Craig D. Kinton, City Auditor Rosa A. Rios, City Secretary Daniel F. Solis, Administrative Judge Ryan S. Evans, First Assistant City Manager Eric D. Campbell, Assistant City Manager Jill A. Jordan, P.E., Assistant City Manager Mark McDaniel, Assistant City Manager Jeanne Chipperfield, Chief Financial Officer Sana Syed, Public Information Officer Elsa Cantu, Assistant to the City Manager – Mayor & Council

Department of Code Compliance

Quality of Life & Environment Committee January 12, 2015



Purpose

- Provide an overview of the Department of Code Compliance
- Detail specific programs and functions of each division within the department which will be evaluated during sunset review process for FY14-15
- Review key service requests received during FY13-14 and recent trends
- Discuss current challenges and next steps

Role of the Department

- Our mission is to foster clean, healthy, safe communities while preventing physical blight in Dallas neighborhoods
- Code Compliance enforces over 900 City ordinances across 27 chapters of the Dallas City Code

Role of Department

Volume I •Chapter 7 Animal Control •Chapter 7A Anti-Litter Regulations •Chapter 8A **Boarding Home Facilities** •Chapter 9C **Carryout Bags** •Chapter 10 Buses and Shuttles Chapter 10A Limousines •Chapter 10B Non-motorized passenger vehicles •Chapter 12A Code of Ethics Chapter 15A

Temporary Political Campaign Signs

•Chapter 15D Emergency Vehicles

•Chapter 16 Life Hazard – Gas Leaks •Chapter 17 Food Establishments

•Chapter 18 High Weeds Junk Motor Vehicles

•Chapter 19 Unwholesome Premises (Sewage) Scrap Tire Enforcement Program Mosquito-Breeding •Chapter 27

Minimum Urban Rehabilitation & Multi-Family

•Chapter 28 Parking Oversized Vehicles in Residential Areas

Volume II •Chapter 31 Graffiti Abatement Lock, Take, Hide Life Hazard - Refrigerator •Chapter 40 Vector Control

•Chapter 43A

Swimming Pools Building Number

•Chapter 45

Taxicabs

•**Chapter 47** Trailers, Trailer Parks, Tourist Camps

•Chapter 48A Vehicle Tow Services

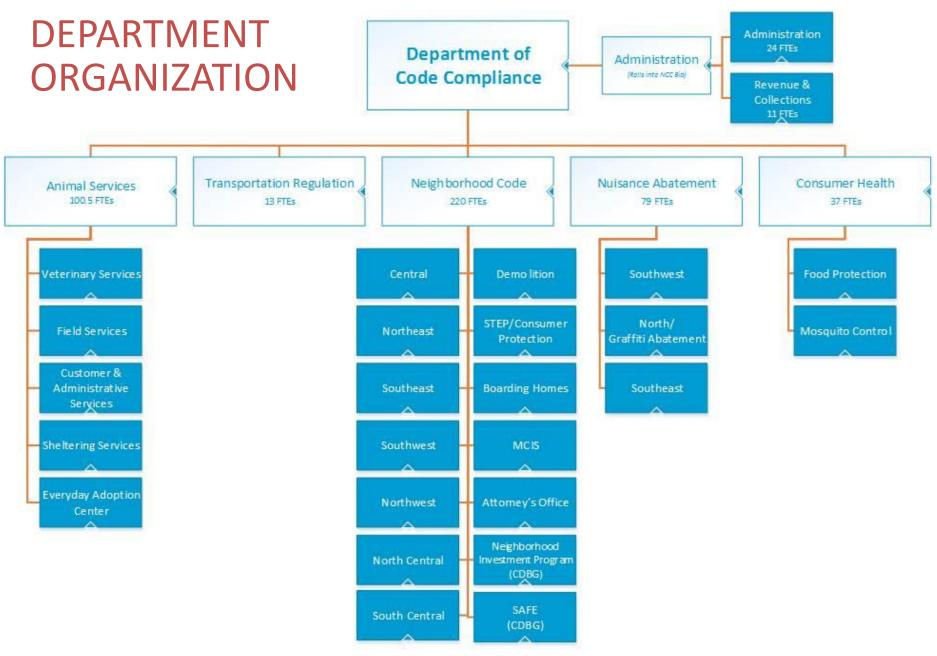
•Chapter 48C Vehicle Immobilization

•Chapter 48B CBD Vacant Buildings

•Chapter 49 Water Conservation

•Chapter 50 Consumer Affairs Volume III •Chapter 51A Signs Zoning/Usage Regulations Yard Lot & Space Issues

Fences/Screening Visibility Obstructions



Code Compliance Budget Summary

Division		FY14-15 Expenditure Budget
Neighborhood Code		\$17,234,362
Animal Services		\$8,874,329
Nuisance Abatement		\$5,583,399
Consumer Health		\$2,874,654
Transportation Regulation		\$815 <i>,</i> 861
	Total	\$35,382,605

Code Compliance Revenue

Division	FY14-15 Revenue
Neighborhood Code • Major revenue items: Multi-tenant registration, consumer protection and swimming pools.	\$4,312,604
 Animal Services Major revenue items: Registration of dogs and cats, administration of animal control fees such as adoptions, impoundments and intact animal permits. 	\$980,900
Nuisance Abatement • Major revenue items: Payments of liens for mowing, heavy clean, secure closures and demolition.	\$775,500
Consumer Health Major revenue items: Permit fixed food establishments, temporary and mobiles. 	\$3,132,415
Transportation RegulationMajor revenue items: Taxicabs, Limousines, Ambulance and non-motorized.	\$1,362,380

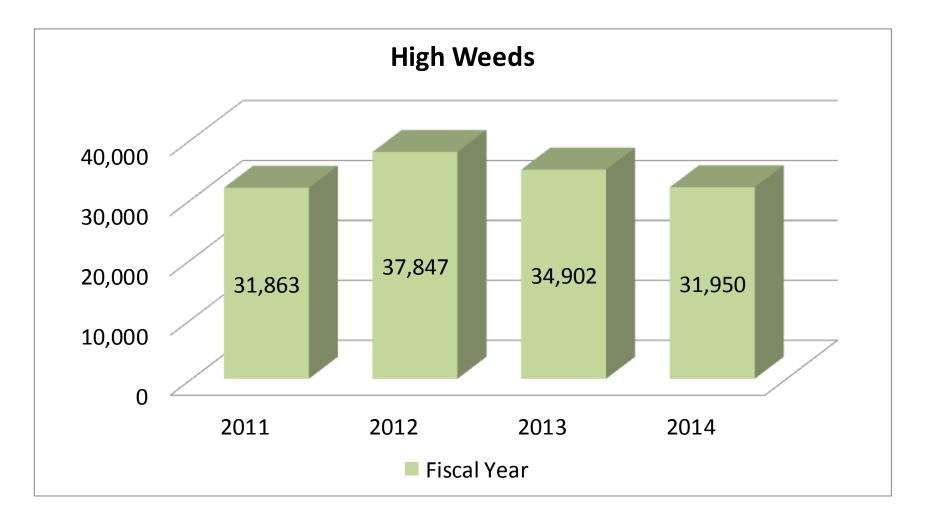
Service Requests

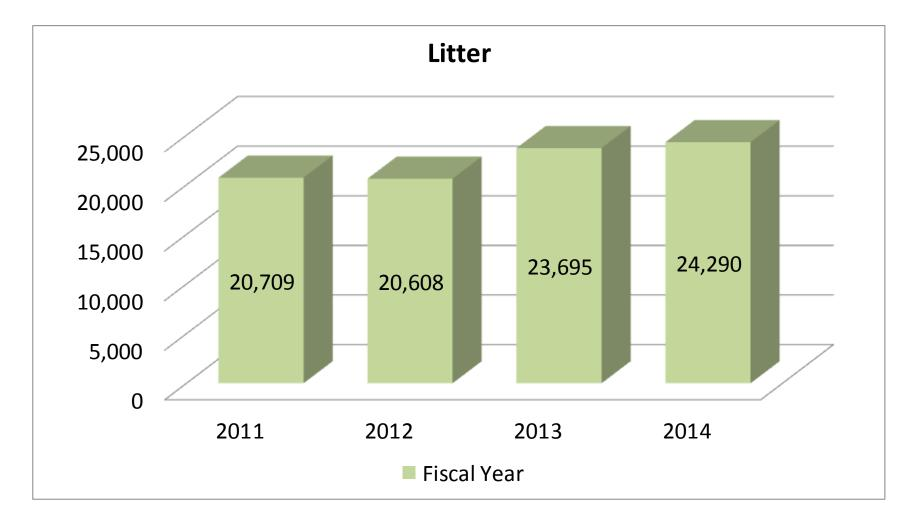
- The Department of Code Compliance addresses approximately 300,000 service requests annually
- Common service requests:
 - High Weeds
 - Litter
 - Loose Animals
 - Open/Vacant Structures
 - Bulky Trash
 - Junk Motor Vehicles
 - Vector Control

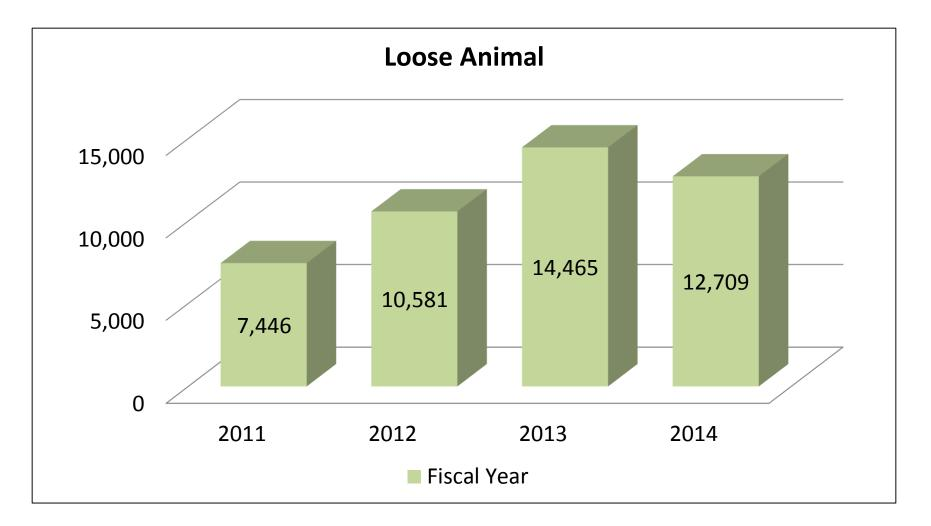
- Restaurant Complaints
- Graffiti
- Substandard Structure
- Illegal Signs
- Taxi Complaints
- Obstructions
- Illegal Land Use (Zoning)

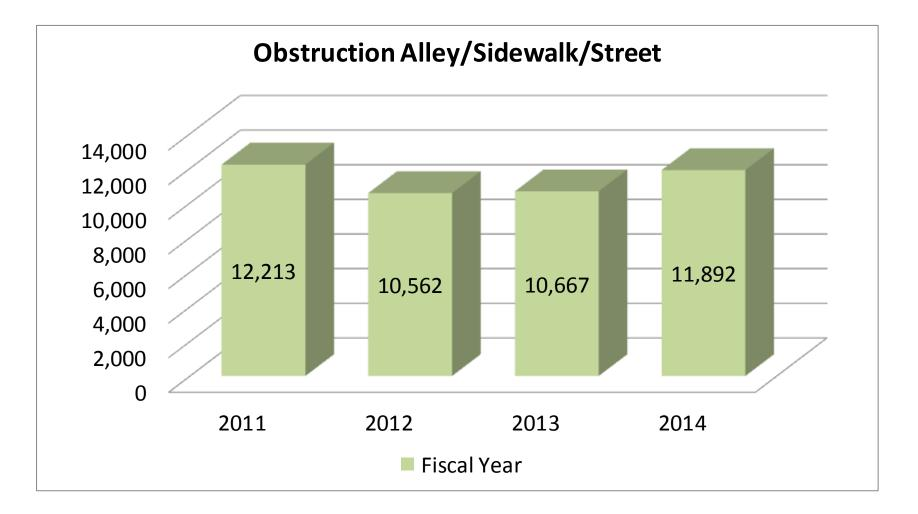
Code – FY13-14 Top Service Requests

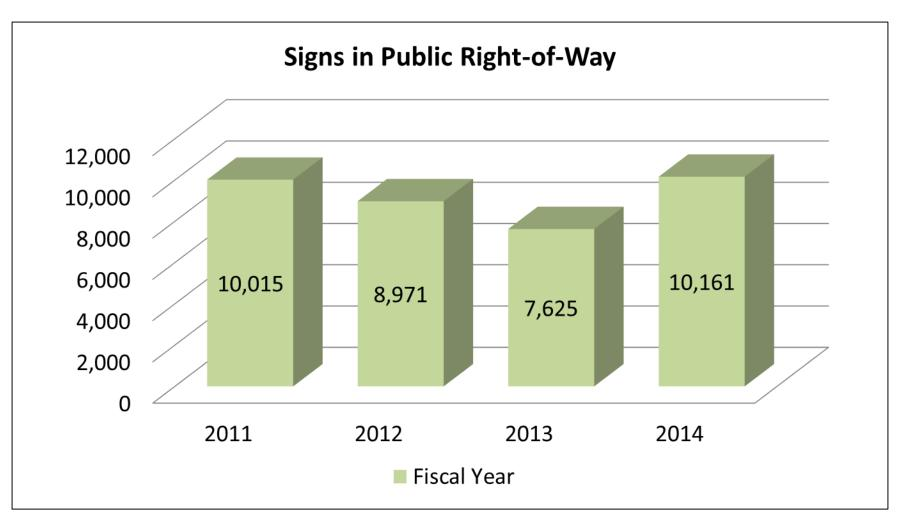
Service Request Type	Number
High Weeds	31,950
Litter	24,290
Loose Animal	12,709
Obstruction Alley/Sidewalk/Street	11,892
Signs In Public Right-of-Way	10,161
Bulky Trash Violation	10,090
Confined Animal	7,249
Substandard Structure	6,817
Junk Motor Vehicle	5,349
Sick/Injured Animal	4,760

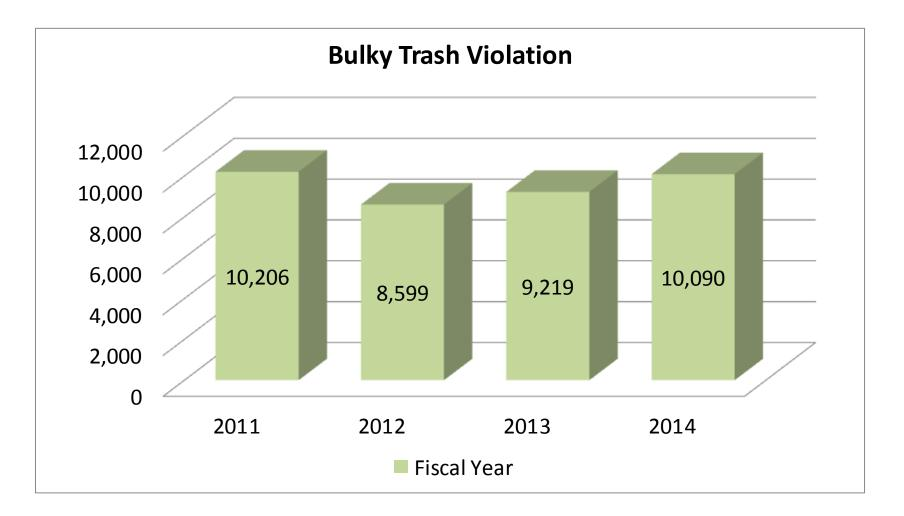


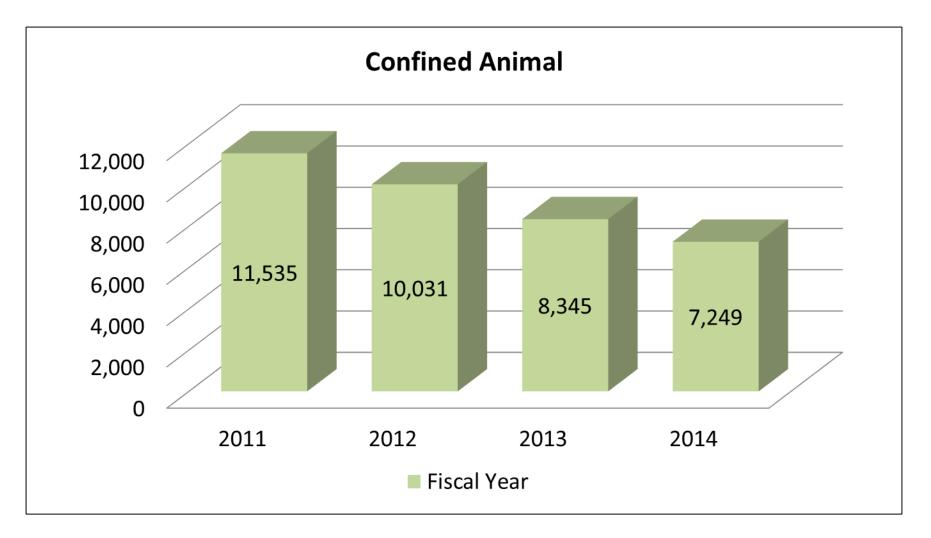


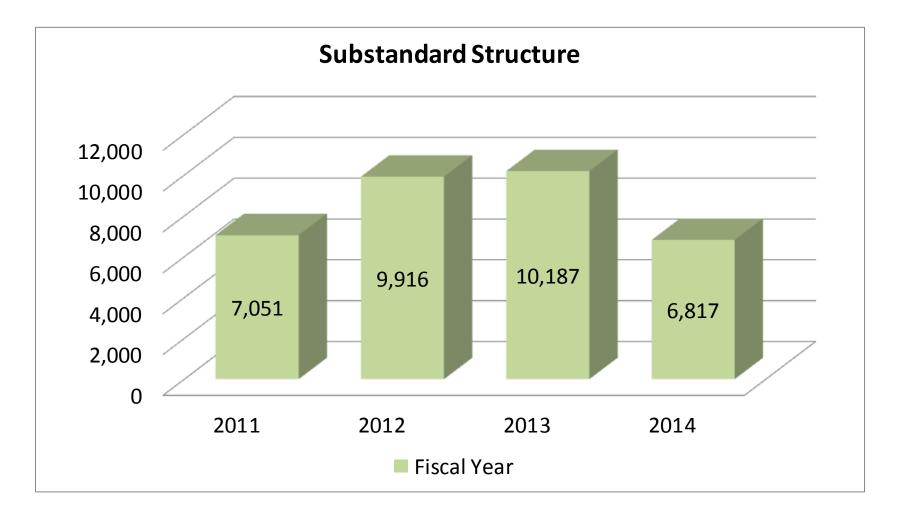


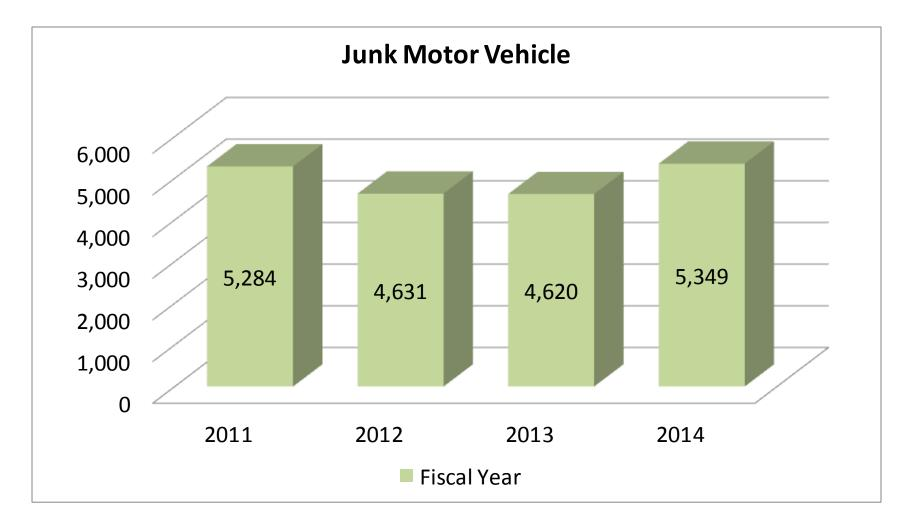


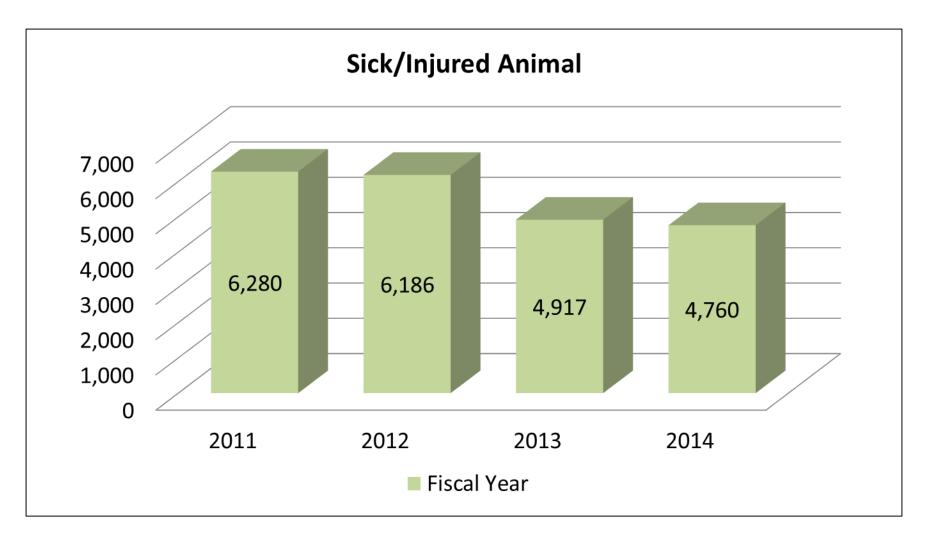




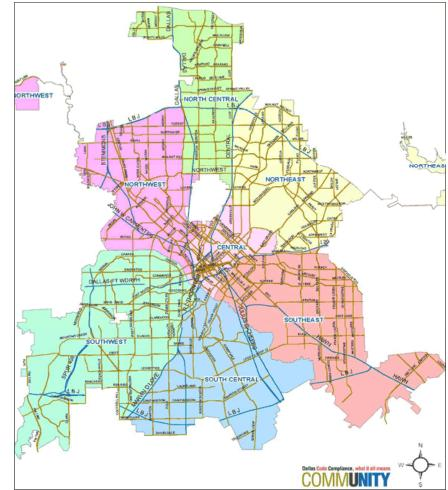








- The Neighborhood Code Division consists of Community Code Districts and Specialized Units
 - Community Code
 Districts
 - 7 Districts
 - Ensure compliance with property standards and neighborhood integrity
 - Aligned with City service areas and police patrol divisions

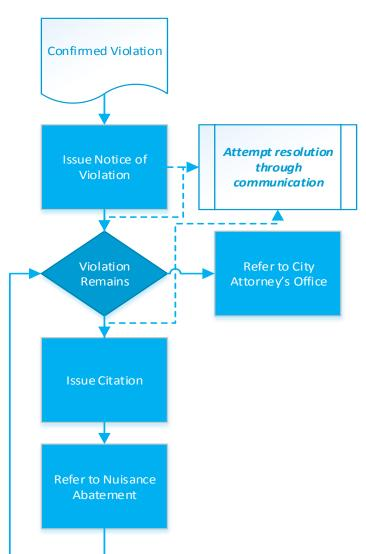


- 8 Specialized Units
 - Boarding Home Facilities
 - Demolition
 - Multi-Tenant Community Integrity Specialist (MCIS)
 - Community Prosecution/Litigation support for City Attorney's Office
 - Neighborhood Investment Program (NIP) (CDBG Grant Funded)
 - Support Abatement Forfeiture and Enforcement (SAFE) (CDBG Grant Funded)
 - Consumer Protection/Scrap Tire Enforcement
 - Revenue & Collections

- Community Code Districts
 - 220 FTE
 - Cadets undergo a 5-week training academy
 - Apprentice in Districts
 - State Examination Texas Department of State
 Health Services
 - Training 4 to 6 months from start date

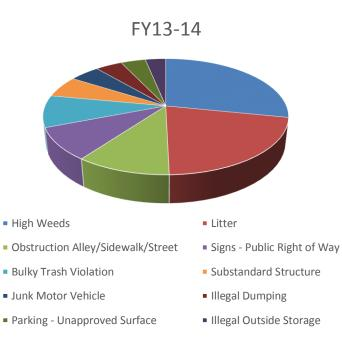
- Community Code Districts
 - Top 10 Common Code Violations:
 - High Weeds & Grass
 - Street/Alley/Sidewalk Obstructions
 - Bulky Trash
 - Junk Motor Vehicles
 - Illegal Outside Storage
 - Litter
 - Signs on Public Right of Way
 - Substandard Structures
 - Illegal Dumping
 - Graffiti

- Community Code typical steps to obtain compliance:
 - Issue Notice of Violation (NOV) in person or by mail
 - Issue Citation
 - Refer to Nuisance
 Abatement
 - Refer to City Attorney's
 Office for further
 criminal or civil action

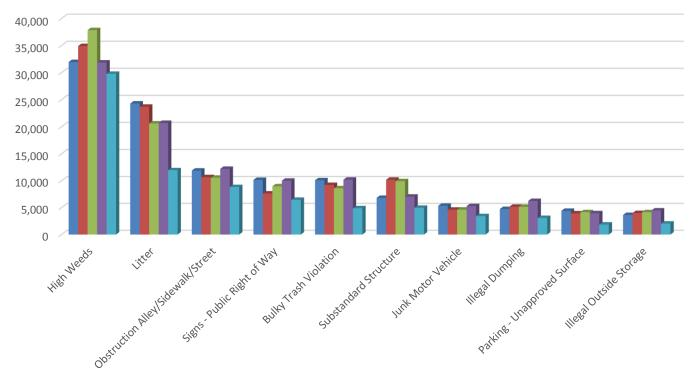


• Community Code Top Service Requests for FY13-14

Service Request Type	FY13-14
High Weeds	31,950
Litter	24,290
Obstruction Alley/Sidewalk/Street	11,892
Signs - Public Right of Way	10,161
Bulky Trash Violation	10,090
Substandard Structure	6,817
Junk Motor Vehicle	5,349
Illegal Dumping	4,745
Parking - Unapproved Surface	4,412
Illegal Outside Storage	3,633



Community Code – Five Year Trend



■ FY14 YTD ■ FY13 ■ FY12 ■ FY11 ■ FY10

- Frequent concerns by area
 - Illegal dumping in the Southern sector
 - Bandit signs in the Pleasant Grove area
 - Illegal vending in the Bachman Lake area
 - Weekend garage sales Citywide
 - Water conservation in Northeast/North Central Dallas

- Targeted Approaches
 - Illegal dumping enforcement being enhanced by the purchase of four (4) portable cameras to be installed in 1st quarter 2015
 - Burner phones purchased to combat bandit signs
 - Illegal vending task force set up
 - Weekend garage sales addressed daily but specifically by Code's Saturday work crew
 - Water conservation night/early morning crew during August and September 2014 resulted in over 1,000 notices of violations issued

• Next Steps:

Ordinance Amendments

- Align regulation of urban nuisances with state law
- Revise administrative adjudication procedures
- Simplify registration procedures for multi-tenant and Non-Owner Occupied Rental Properties
- Targeted enforcement

- Ordinance adopted by City Council on June 27, 2012 to ensure that:
 - Residents live in safe, sanitary and decent housing
 - Residents are not abused, neglected or exploited
 - Adequate fire-rescue and police personnel and vehicles are available to service residents
 - The City can identify and facilitate appropriate responses to residents who may require special assistance during an emergency or at any other time
- Created Chapter 8A Boarding Home Facilities and amended Chapter 33 Personal Care Facilities

- Definition:
 - Furnish lodging to 3 or more persons unrelated
 - Provide assistance with daily living activities
 - Does not provide personal care services
 - Handicap facilities may have up to 8 persons
 - Exemptions for entities licensed by the State

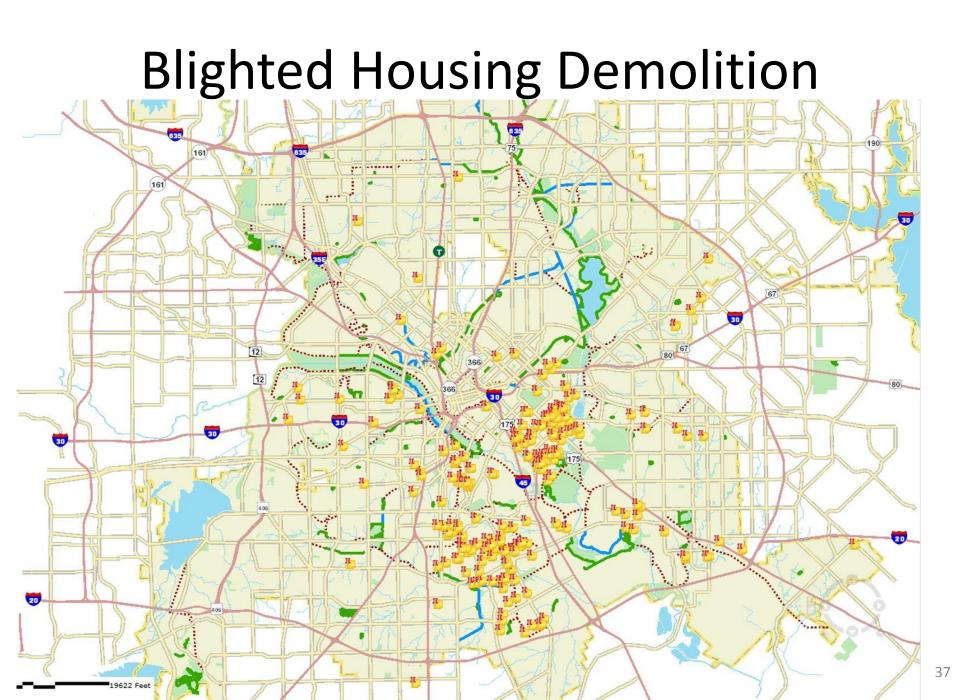
- Key requirements:
 - Annual registration \$500
 - Annual interior/exterior inspections conducted
 - 850 per year
 - Applicants must provide documentation that all ad valorem taxes, fees, fines and penalties owed to the City are current and paid in full
 - Owners must adhere to all City Code regulations

- 7 FTE
- Staffed with specially trained Caseworkers and Code Inspectors
- Program Results:
 - 120 Boarding Home Facilities identified
 - 1,705 inspections and re-inspections conducted since implementation
 - 587 service requests
 - 42 citations have been issued

- Next Step
 - Update and proposed ordinance amendments to Housing Committee in January 2015
 - Fee study

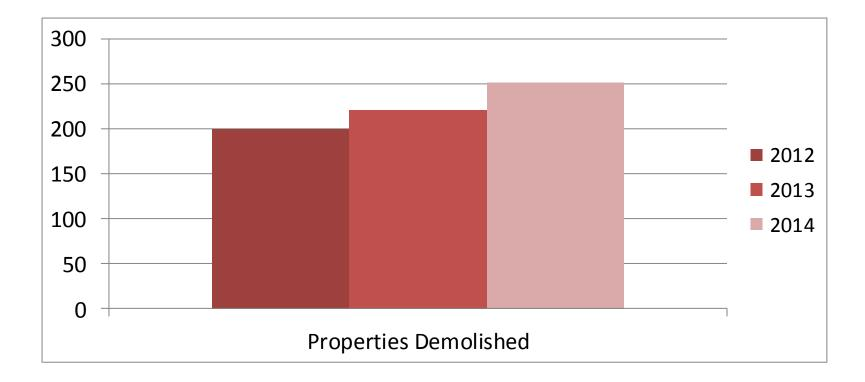
Blighted Housing Demolition

- 4 FTE
- Identify blighted, vacant structures and partner with the City Attorney's Office to obtain court-ordered demolitions
- Authority
 - Chapters 16, 27 and 52of the Dallas City Code
 - Chapter 214 of the Texas Local Government Code
 - Chapter 54 of the Texas Local Government Code
- 252 structures demolished in FY13-14
- Lien property
- \$2.14 million allocated in FY14-15



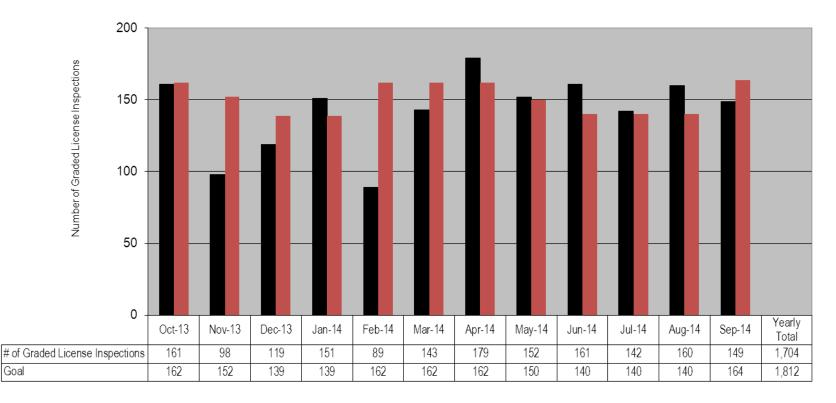
Blighted Housing Demolition

Historical



- 21 FTE
- Enforce Chapter 27
 - Responsible for graded license inspections for over 2,700 apartments and approximately 350 condo communities city wide
 - Over 1,700 graded license inspections conducted in FY13-14
 - All graded license inspections are current (excludes CAO and SAFE properties)

Number of graded license inspections per month



• Fees

- Registration
 - \$10 times the number of units on the property for occupied properties
 - No fee for an unoccupied property with an annual Exemption form filed
- Inspection
 - Graded license inspection no fee
 - 1st re-inspection no fee
 - After 1st re-inspection and non-compliance
 - Administrative failure \$20 times the number of units
 - Inspection failure \$30 times the number of units
 - After 2nd re-inspection and subsequent re-inspection(s)
 - Dwelling units \$50 times the number of units inspected
 - Exterior \$50 times each violation re-inspected

- Ensures compliance with the following requirements:
 - Certificate of Occupancy
 - Multi-Tenant Registration
 - Swimming Pool/Spa Permit (if applicable)
 - Crime Watch Prevention Lease Addendum
 - Crime Watch Meeting Attendance
 - Emergency Response Form
 - Lock, Take Hide Signs
 - Master Meter Notice

• Authority to enforce remediation of the following violations:

Interior	Exterior
Holes in walls, ceilings or floors	High weeds
Insect/rodent infestation (including bed bugs)	Litter
Weather/water tight (weather stripping)	Graffiti
Hot water (minimum temperature of 120°F)	Junk Motor Vehicles
Peep hole/keyless deadbolt lock	Pot holes in parking lot
Missing electrical switches or cover plates	Required fencing
Exposed wiring	Overflowing dumpster
Inoperable A/C (April 1st—November 1st if no	Broken windows/doors
window screens are provided)	Decayed/exposed wood
Inoperable Heating (November 16th—March 15th)	Unsound stairs, rails or balconies
Plumbing Fixtures/Faucets, Water tight sink, water	Trip hazards
closed, tub or shower (missing tile, etc.)	Holes or cracks in walls
Water Leaks/Pipes/Holes around	Inadequate security lighting
Smoke Alarms	Pool safety
Overcrowding	Improper sewage discharge
Subflooring/Floors/Trip hazards	Outside Storage on Patios

- Types of inspections
 - Graded License Inspection
 - Non-graded Inspection
 - Supplemental Inspection
 - Assisted Inspections
 - City Attorney's Office (CAO)
 - Support Abatement Forfeiture and Enforcement (SAFE)
 - Re-inspections

- Next Steps:
 - Proposed ordinance amendments to Housing Committee in Spring 2015 to strengthen Chapter 27 in order to improve public safety and neighborhood quality of life
 - Definitions
 - Tenant Responsibility
 - Minimum Urban Housing Standards
 - Hearing Officer
 - Registration Expiration Date Change
 - Inspection Fees
 - Non-Owner Occupied Registration
 - Pools
 - Seek input from industry stakeholders on proposed changes in December 2014 / January 2015
 - Online Registration Portal
 - Fee study

Community Prosecution and Code Litigation Support

- Code Compliance staff assigned to two sections of the City Attorney's Office involved in Code Enforcement:
 - Community Prosecution
 - 10 Code Staff
 - 15 Attorneys
 - 2 Fire Prevention Officers
 - Code Litigation
 - 4 Code Staff
 - 6 Attorneys

Community Prosecution (CP)

- Assistant City Attorneys, Code Inspectors and Fire Prevention work together as a team to improve quality of life and increase public safety by:
 - Improving neighborhood quality of life through prosecuting impact offenders and utilizing civil code enforcement tools to improve substandard properties
 - Focusing problem-solving efforts in a geographically identifiable area
 - Engaging, educating, empowering private citizens as well as City staff

Code Litigation

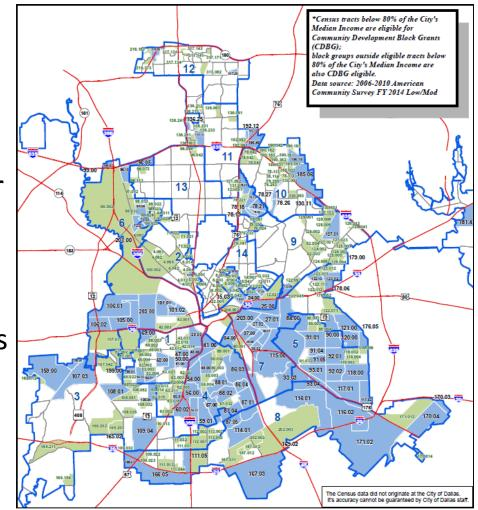
- Code Litigation:
 - Utility disconnection at Master Metered Apartment complexes
 - Chapter 54 and Chapter 211 lawsuits regarding zoning, code or environmental issues
 - Lawsuits in Municipal Courts on vacant, dilapidated, demolition-worthy single family structures
 - Work with Dallas Police Department on criminal nuisances and sexually oriented businesses
 - Fair Housing

Neighborhood Investment Program (NIP)

- 8 FTE
- Provide enhanced code enforcement activities within the NIP designated target areas:
 - CDBG funded (\$507,575)
 - Intensified neighborhood Inspections
 - Code inspectors determine the presence of violations, issue notices to comply and issue citations

Neighborhood Investment Program (NIP)

- NIP Target Areas:
 - West Dallas
 - South Dallas-Jubilee/Owenwood/ Dolphin Heights/Frazier Courts
 - South Dallas-Ideal/Rochester Park
 - North Oak Cliff-Marsalis
 - Lancaster
 Corridor/Alameda
 Heights



Support Abatement Forfeiture and Enforcement (SAFE)

- 2 FTE
- Provide enhanced code enforcement by collaborating with DPD
 - CDBG funded (\$96,000)
 - Focus on substandard properties where criminal activity exist
 - Target areas based on high level of criminal activity and high number of code violations
 - Halt further neighborhood decline/deterioration

- 2 FTE shared with Scrap Tire Enforcement
- Investigate claims of fraudulent business dealings and issue annual permits & licenses:
 - Home Repair
 - Electronic Repair
 - Single-Use Bag
 - Scrap Tire Enforcement
 - Motor Vehicle Repair Shop
 - Motor Vehicle Tow
 - Scrap Tire

- Vacant Buildings
- Wood Vendor
- Credit Access Business

- Home Repair
 - License required to perform home repairs for compensation
 - \$100 annual fee
- Electronic Repair
 - License required to engage in electronic repair business
 - \$175 annual fee
- Wood Vendor
 - License to sell wood
 - \$75 annual fee

- Vacant Buildings
 - Chapter 48B
 - Buildings located in the City's central business district, regardless of structural condition, required to register
 - Registration / Inspection
 - \$75 certificate fee
 - \$185.64 + (\$0.009282 x total square feet of business area) inspection fee
 - 18 buildings registered / inspected

- Credit Access Business "Pay Day Lender"
 - Enforcement handled by Code Administration and Community Prosecution Team
 - Business must obtain a state license
 - Location must comply with Dallas Development Code
 - Business must maintain records
 - Restrictions on access to credit
 - Citation up to \$500 per day
 - \$50 annual fee
 - 117 businesses with active registration in FY13-14

- Single-Use Carryout Bag
 - Ordinance passed March 26, 2014 and effective January 1, 2015
 - Enforcement handled by Community Code Districts
 - Businesses required to register if they issue single-use bags
 - Annual registration free
 - Businesses required to collect \$0.05 environmental fee (per bag)
 - Businesses required to remit 90% of environmental fee to the City

- Definition:
 - Enforce Chapters 18 and 19 of Dallas City Code
 - Issue annual permits & licenses for tire-related businesses in the City
 - Code Inspectors perform routine and complaint driven inspections:
 - Issue citations
 - 532 facilities licensed for tire business
 - 208 licensed as mobile tire repair/transporter
 - 205 Notices of Violation(NOV) and 20 citations issued in FY13-14

- 2 FTE shared with Consumer Protection
- Tire Businesses
 - Businesses where used tires are collected, repaired, processed, recycled, scrapped, sold, bought or stored must be permitted
 - \$315 annual license fee
- Mobile Tire Repair Unit
 - Business that repairs tires at any temporary location such as a roadway, alley, parking lot or residence
 - \$30 annual license fee

• Tire Business and Mobile Tire Repair Unit



- Tire Transporters
 - Vehicles used for the transport of scrap tires in the City must display a valid scrap tire transporter decal
 - Separate application for each vehicle used
 - \$20 annual fee



• Manifest

Tracking record / history of disposal

- Accumulation of Tires
 - One or more new or used tires must be stored under a roofed structure



Consumer Protection / Scrap Tire Enforcement

- Next Steps
 - Fee Study
 - Online registration/payment portal
 - Cross train Consumer/Demo/Single-Use Bag groups to minimize coverage areas and increase enforcement
 - Continual education in Scrap Tire Enforcement as well as cross talks with other major cities to research best practices

- 11 FTE
- Division formed in 2010
- Consolidate all revenue collection for Code Compliance into a centralized team
- Staff reassigned from field offices to the new unit
- Primary contact for Code District Managers/Inspectors

• Process all permit/certificates for Code Compliance

Permits / Certificates Issued in FY13-14			
Electrical Repair	54		
Home Repair	1,965		
Mobile Tire/Transporter	255		
Motor Vehicle Repair	1,294		
Multi-tenant Registration	2,088		
Scrap Tire License	510		
Swimming Pool Permit	841		
Vacant Buildings	18		
Credit Access Business	117		
Wood Vendor	8		

- Process work orders from Nuisance Abatement
 - 7,492 liens filed in FY13-14
 - Weed Liens 6,593
 - Secure Closure Liens 780
 - Demolition Liens 119
 - File liens with Dallas County
 - Process disputes
 - Hold dispute hearings

Revenue & Collections Managed Revenue

	FY11-12	FY12-13	FY13-14*
Pet Registration	\$345,458	\$377,145	\$338,792
Wood Vendor	\$1,425	\$838	\$975
Motor Vehicle Tire Service/Repair	\$285,641	\$254,895	\$266,604
Scrap Tire License Fee	\$158,055	\$130,425	\$176,205
Electronic Repair	\$11,025	\$9,804	\$10,325
Home Repair	\$290,246	\$197,928	\$202,604
Vacant Building Registration	\$14,056	\$14,257	\$17,110
Credit Access Business	\$10,450	\$7,706	\$5,700
NOORP	\$26,350	\$14,375	\$21,875
Garage Sale Permit	\$232,183	\$226,953	\$42,297
Multi-Tenant (Registration/Inspections)	\$2,820,485	\$2,747,490	\$2,425,206

* FY13-14 Preliminary Close

- Next Steps
 - Online payment portal for all certificate/permit types
 - Propose three year pet registration process
 - New garage sale tracking
 - Collections
 - Fee study

Animal Services

Animal Services

- Achieve a healthy and safe community for people and animals through outreach, education and enforcement
 - Reduce roaming dogs through enforcement and outreach
 - Increase resources for people and animals through civil citations and public/private partnerships
 - Achieve a 90% Live Release Rate



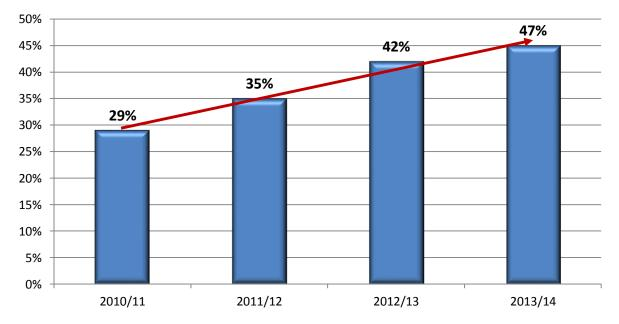


Animal Services

- 100.5 FTE + contracted services
- 4 Specialized Units
 - Sheltering Services
 - Field Services
 - Veterinary Services
- DALLAS ANIMAL SERVICES
- Administration and Customer Services

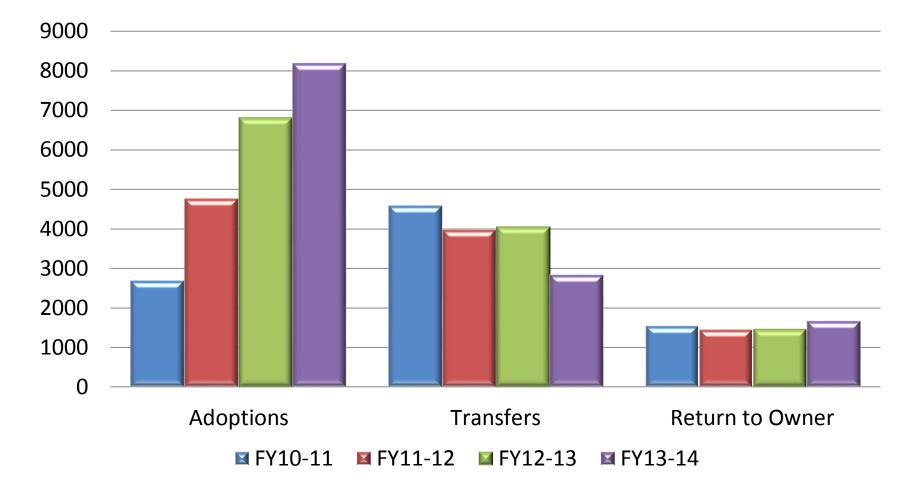
Live Release Rate

- 1,686 pets reunited with owners
- 11,043 animals placed
- Over 50,000 people served



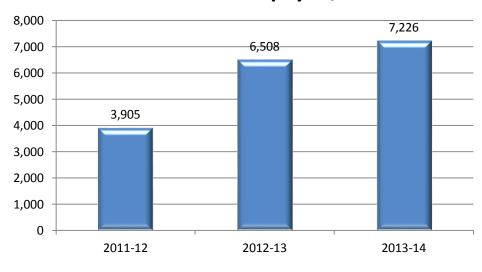
Live Release Rate All Animals

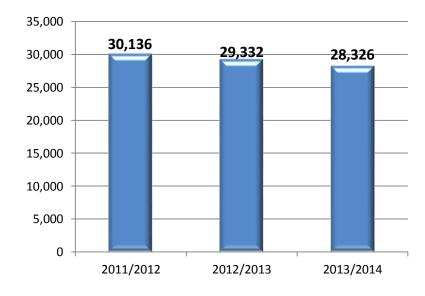
Shelter Outcomes



Medical Program

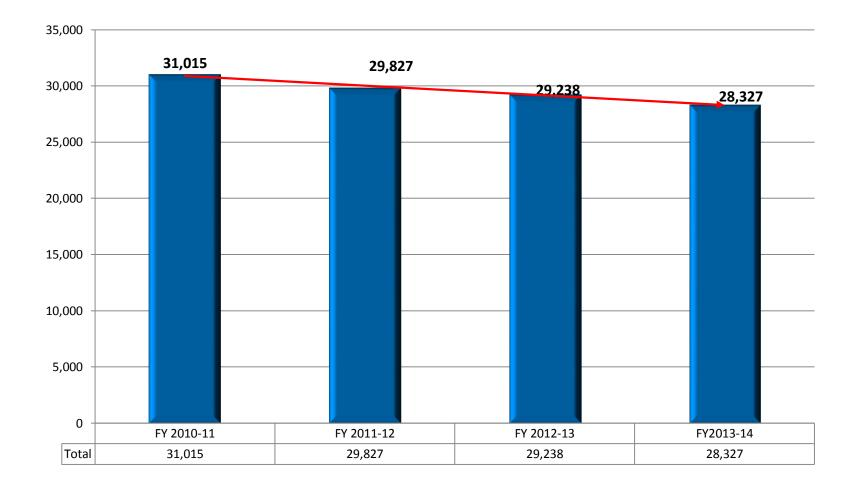
Number of Animals Spayed/Neutered



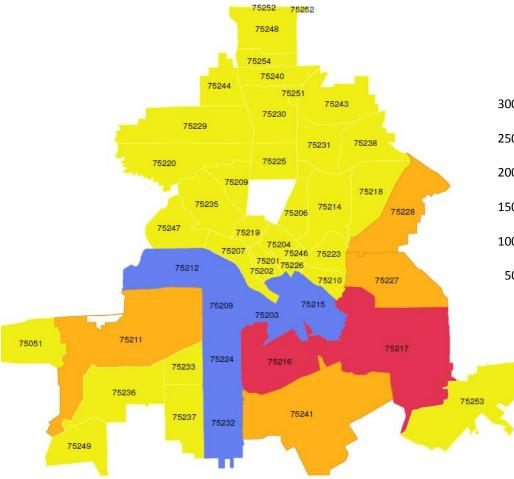


Intake Exams

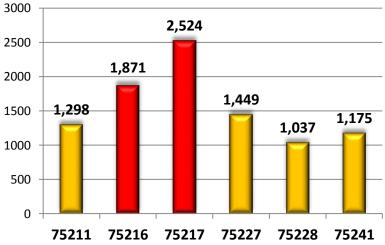
Animal Intake



FY13-14 Loose Dog Calls



FY13-14 Loose Dog Calls



Compliance Strategy: "SMART SWEEPS" Project

- Program Results
 - Program launch event April 2014
 - Five (5) sweeps since April 2014
 - Officers touched 1,219 households since launch
 - New call designations & priorities
 - Loose owned call type
 - Revised call priority listing
 - Revised field coverage hours






Compliance Strategy: "SMART SWEEPS" Project (Pilot Project Area)

• Loose Dog Calls Comparison For 75216

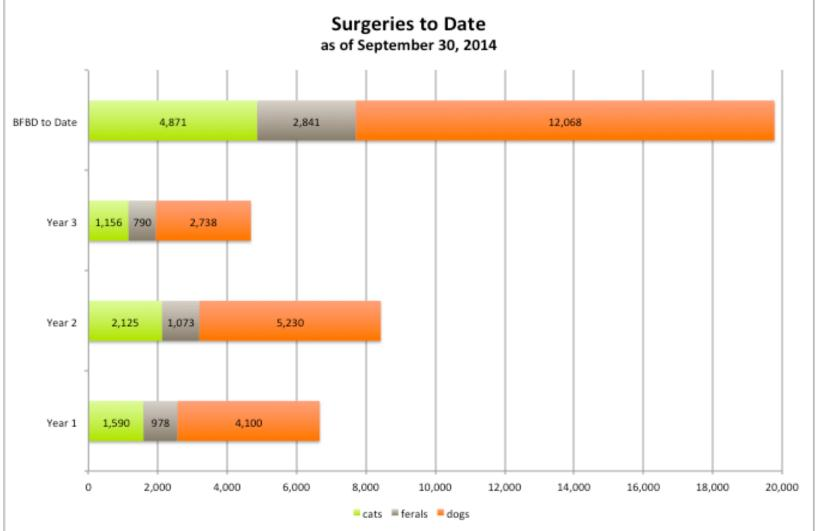
Oct 2013 – July 2014	Loose	Loose- Owned	Total	Oct 2012 – July 2013	Loose	Loose-Owned
October 2013	261	n/a	261	October 2012	273	n/a
November 2013	222	n/a	222	November 2012	204	n/a
December 2013	171	n/a	171	December 2012	180	n/a
January 2014	226	n/a	226	January 2013	250	n/a
February 2014	181	n/a	181	February 2013	244	n/a
March 2014	204	1	205	March 2013	225	n/a
April 2014	237	17	254	April 2013	230	n/a
May 2014	196	21	217	May 2013	262	n/a
June 2014	171	23	194	June 2013	218	n/a
July 2014	202	25	227	July 2013	197	n/a
August 2014	106	87	193	August 2013	258	n/a
Sept. 2014	93	33	126	Sept. 2013	198	n/a

Partner Programs

- Pets for Life (75216)
 - 1,336 signed up for the Pets for Life program
 - Over 1,096 services provided to residents in 75216
 - 875 Pounds of pet food distributed
 - 419 Surgeries provided
 - 283 Pets Vaccinated
 - 394 Pets Microchipped
 - 419 Pets licensed
 - 1,198 volunteer hours



Partner Programs Big Fix for Big D



Program Updates

- Big Fix Big D
 - Exceeded 20,000 spay/neuter surgeries
- Grow South Dallas
 - Attended/provided education at 17 events from April October 2014
 - Attended/provided education at 24 Crime watch/neighborhood association meetings from April – November 2014
- Serve West Dallas
 - Facilitated Free Vaccination Clinic November 8, 2014

Animal Services

- Next steps
 - Implementation of Civil Citations process
 - State General Assembly & Changes to local ordinances
 - Fee study
 - Grant programs implementation

- 79 FTE
- Division consists of six (6) units/programs:
 - Nuisance Abatement "Mow & Clean" Operation
 - City-Wide Mowing Contract Services
 - Fleet Services
 - Environmental, Health & Safety
 - Community Hand Tool Program
 - Graffiti Abatement & Prevention Program

- Nuisance Abatement operations resolve property standard violations city-wide when owners fail to respond
 - Remove litter, illegally dumped tires, graffiti removal, etc.
 - Cut grass/high weeds and vegetation
 - Perform heavy cleans
 - Secure open and vacant structures
 - Maintenance of City tax foreclosed structures

- FY13-14
 - Mowed and cleaned 34,178 lots
 - Collected and disposed of 21,818 illegally dumped tires
 - Abated 5,654 graffiti violations
 - Secured 1,000 vacant structures

• High Weed Removal



• Vegetation Removal



• Litter Removal



• Heavy Clean Removal



• Heavy Clean Removal



• Graffiti Removal



• Closure & Boarding (Vacant Structures)



- Tire Abatement
 - Outside exposure is a fire & mosquito hazard



- Tire Abatement
 - Illegal Dumping outside exposure is a fire & mosquito hazard



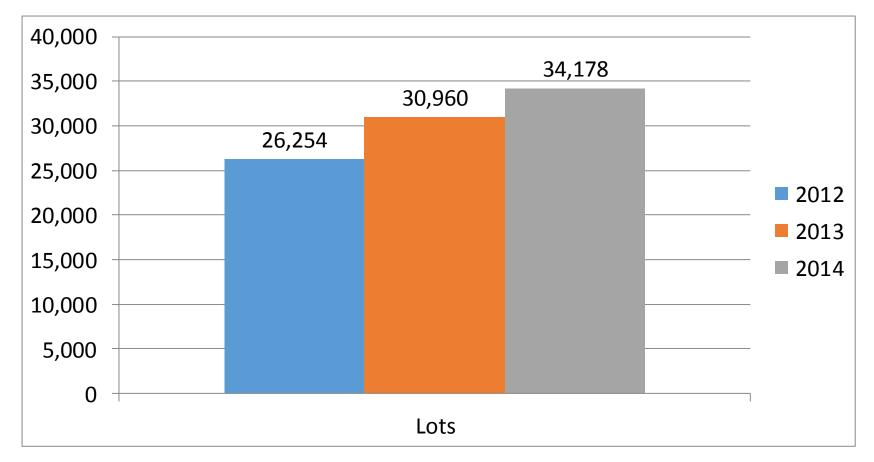


• Illegal Dumping



- City-wide Mowing Contract
 - Nuisance Abatement manages and monitors mowing contract services of City-owned properties (high weeds, litter, and vegetation removal)
 - Properties are referred by the Real Estate Division of Sustainable Development & Construction
 - Average 800-1,000 lots per mowing cycle

Number of Lots Mowed and Cleaned



- Fleet Services
 - Manage 360 vehicles and heavy equipment
 - Ensure inventory available to support department functions
 - Coordinate with EBS on annual vehicle replacement
 - Upgrade equipment with safety features

- Environmental, Health & Safety
 - Conduct required annual safety training for 300 Employees
 - Provide Defensive Driving and CDL Training Classes
 - Update policies and procedures
 - Monitor and track accident records
 - Focus on reduction of preventable accidents
 - Address environmental spills
 - Perform environmental and safety audits

- Community Hand Tool Program
 - Provides loaner mowing equipment and hand tools to community groups, neighborhood associations, and nonprofit agencies
 - Emphasizes community involvement

- Graffiti Abatement
 Program
 - Build partnerships with community-based organizations
 - Community volunteers
 reduce vandalism,
 tagging, and gang graffiti

Next Steps – Partnering with City & Community

- Continue to build upon partnerships with City Marshal's Office, DPD, CAO, church groups and the community at large
- Work with the Community Code Districts to improve notice and referral processes
- Ensure follow-up on 311 calls to ensure quality customer service

Consumer Health

Consumer Health

- 37 FTE
- Committed to enhancing the health and safety of the citizens of Dallas
- Two Specialized Units:
 - Food Protection & Education
 - Mosquito Abatement

Consumer Health

- City Codes Enforced:
 - Chapter 17 Food Establishment
 - Chapter 19 General Health and Safety
 - Chapter 41A Smoking
 - Chapter 42A Special Events
 - Chapter 50 Street Vending
 - Chapter 51A Zoning

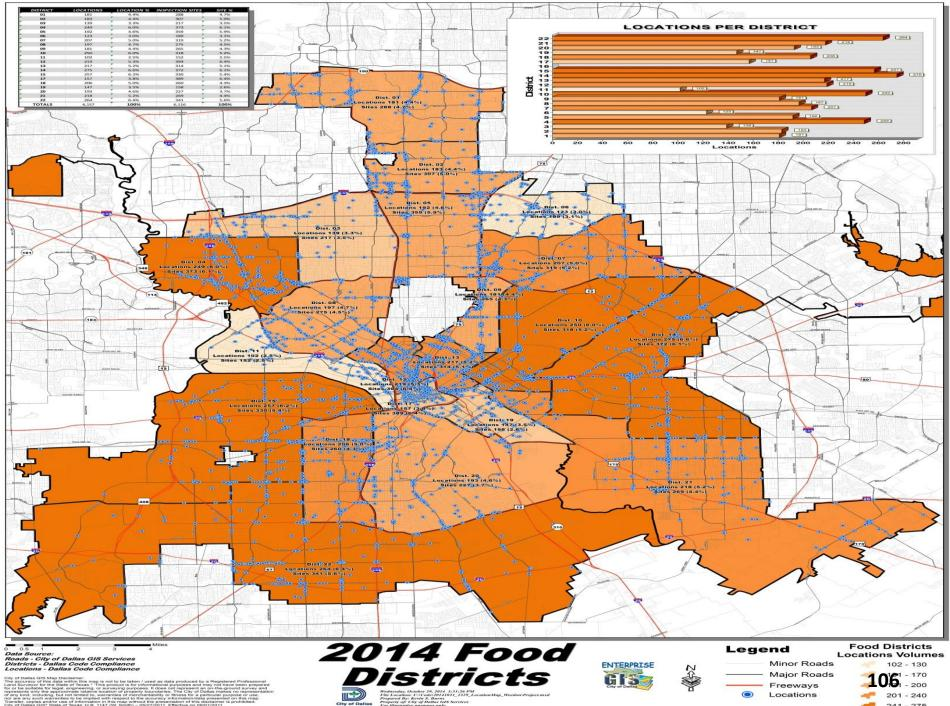
Food Protection & Education

- Conduct fixed food inspections
 - 22 Restaurant Districts
 - Over 6,000 food establishments
- Inspect Temporary Events
 - State Fair of Texas
 - Taste of Dallas
 - Farmer's Markets
 - Summer Feeding Programs
 - Special Events
- Mobile Food Units
- Respond to complaints
- Issue permits for all food establishments

Food Protection & Education

• FY13-14 Revenue*

Service Type	Revenue
Annual Food Inspection Permit	\$2,489,252
Mobile/Temporary	\$400,480
Education & Training	\$282,194
Misc.	\$7,004
Total	\$3,178,930



241 - 275

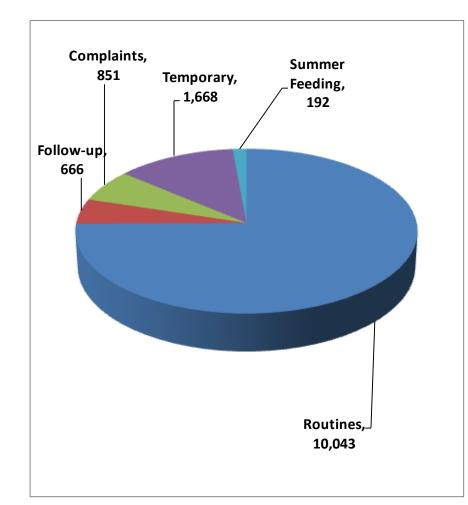
Wednesday, October 29, 2014 3:51:26 I File Location: U:ICade/20141021_2329 Prepared By: Kevin S. Burns Property of: City of Dallas GIS Services For Ultustrative purposes ands

Food Protection & Education

- Types of Inspections:
 - Routine Inspections
 - Conducted every six months
 - Follow-up Inspections
 - Poor sanitation issues
 - Low food scores
 - Complaint Inspections
 - General sanitation/hygienic practices
 - Illness Investigations
 - Smoking, other, etc.

FY13-14 Total Inspections

- Routines 10,043
- Follow-up 666
- Complaints 851
- Temporary 1,668
- Summer Feeding 192



- Scoring:
 - All establishments start with a score of 100
 - Points deducted from 100
- Follow-up:
 - 80 + / Conducted every six months
 - Score of 70-79 / Re-inspect 30 days
 - Score of 60-69 / Re-inspect 10 days
 - Score of < 59 Closure and/or other enforcement action
- Complaint:
 - Conducted within 2 working days after complaint
 - Foodborne 24 hours



- Conduct Commercial Pool inspections:
 - FY13-14 Revenue \$242,180
 - Once per year
 - Over 300 pools
- Education:
 - Conduct Manager of Pool Operation training classes (monthly in English and Spanish)
 - Food Service Manager Certification Program (monthly in English and Spanish)

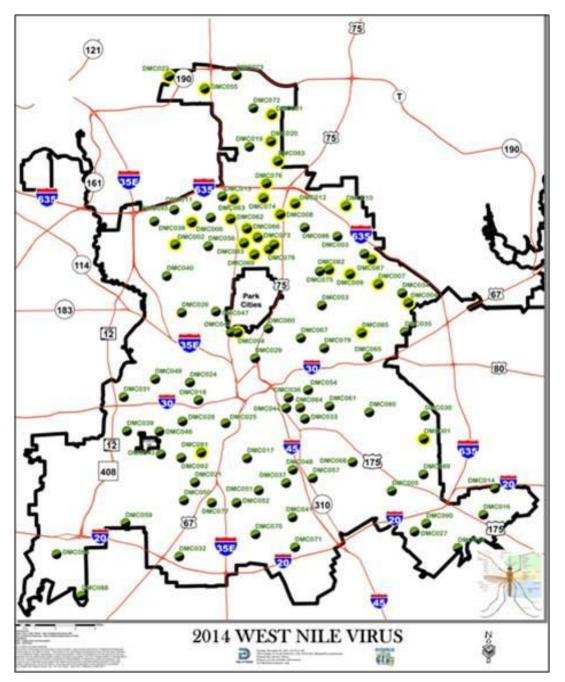
- Next Steps
 - Ordinance Amendments
 - Incorporate the Texas Department of State Health Services and Texas Administrative Code standards into Chapter 43A of Dallas City Code (swimming pools)
 - Realign Food Districts due to growth

- Work to prevent the spread of mosquitotransmitted diseases to the public
- Contract with Dallas County to act as Health Authority
- Sanitarians and Neighborhood Code Inspectors serve as Mosquito Trap Team members (May – Oct.)
- 1,937 total collections in 2014

- Deploy traps and collect samples for testing
- Treat standing water with larvicide when it cannot be drained
- Issue a Notice of Violation (NOV) to correct standing water
- Conduct ground-based spraying on positive test results
- Educate citizens on preventive measures

- Media & Prevention
 - Over 1,100 radio spots
 - News releases
 - Emphasize the "4-Ds" of prevention
- Surveillance
 - 90 traps during mosquito season (May Oct)
 - 30 traps during off season

- Response
 - Spray within 5 7 hours of positive notification
 - Double treatment 2 consecutive days
 - Sprayed over 65 locations in 2014
- Public Outreach
 - Free mosquito dunks to City of Dallas residents
 - Neighborhood Association meetings/newsletters
 - 2014 Mosquito FAQ
 - Special Traps



2014 WNV Season

- 90 fixed traps
- 6 special traps
- 52 positives from City of Dallas traps

WNV Human Cases, Dallas County & City of Dallas

WNV Deaths	2012	2013	2014
Dallas County	21	2	0
City of Dallas	9	1	0

WNV Cases	2012	2013	2014
Dallas County	398	16	10
City of Dallas	211	7	8

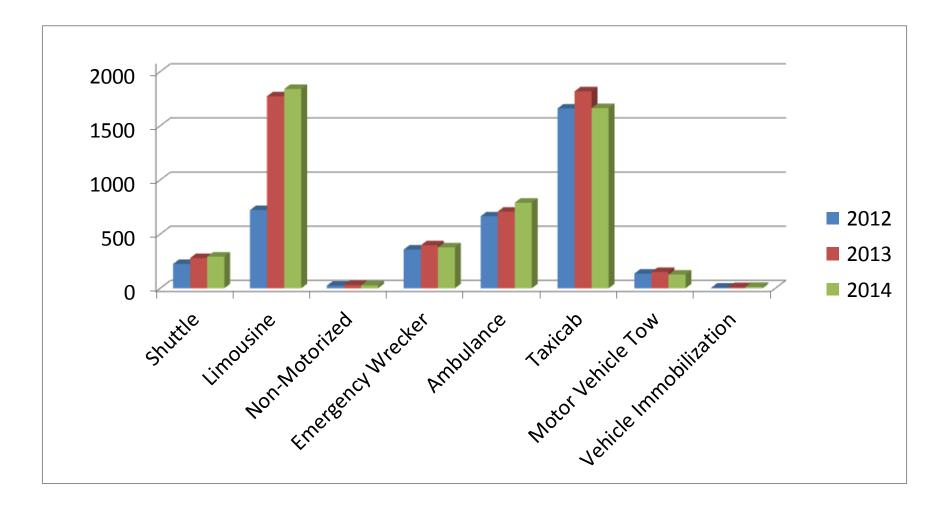
- Next Steps
 - Develop spray guidelines for 2015
 - Review treatment methods for 2015
 - Review water conservation efforts and impact on 2015 mosquito activity

- Permit and regulate ground transportation-forhire services in Dallas:
 - Chapter 45 Taxicabs
 - Chapter 10A Limousines
 - Chapter 10 Shuttles
 - Chapter 10B Non-Motorized
 - Chapter 15D Transfer Ambulances & Emergency Wreckers
 - Chapter 48A Motor Vehicle Tow
 - Chapter 48C Vehicle Immobilization

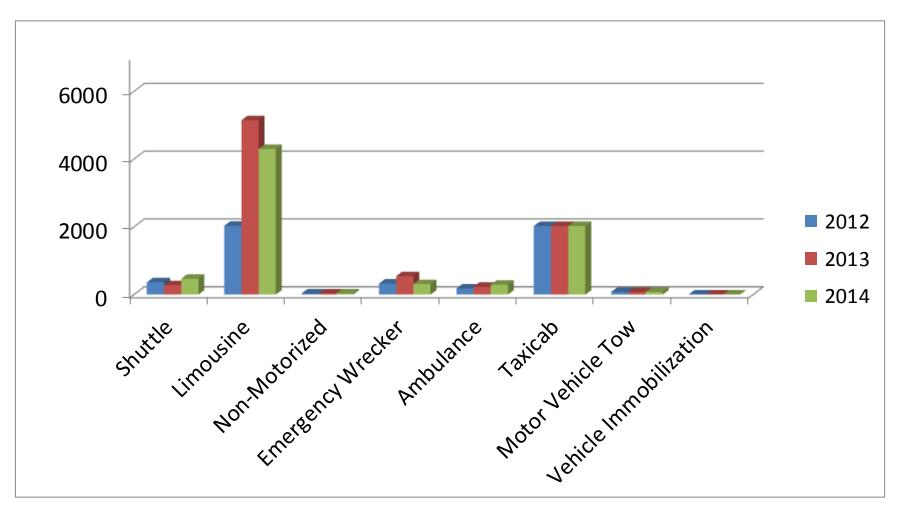
- 13 FTE
- Division provides:
 - Criminal history checks for company owners and drivers
 - Driver Examination (taxicab drivers must pass exam every 2 years)
 - Vehicle inspections
 - Verification of insurance coverage
 - Field inspections

Operating Authority	Companies	Drivers	Vehicles
Тахі	13	1,591	2,022
Limousines	313	3,182	2,964
Shuttle	21	490	437
Emergency Wrecker	37	180	278
Motor Vehicle Tow	15	59	78
Ambulance	17	654	221
Non-Motorized	8	40	30
Booting	2	9	N/A
Total	426	6,205	6,030

Transportation Regulation Driver Permit Summary



Transportation Regulation Vehicle Permit Summary



• FY13-14 Revenue*

Service Type	Revenue
Special Service Permit	\$429,730
Limousine	\$102,877
Taxicab	\$811,061
Emergency Wrecker	\$106,348
Ambulance	\$52 <i>,</i> 308
Misc	\$21,826
Total	\$1,524,149

- Next Steps:
 - Council consideration of revised transportation-for-hire ordinance
 - New ordinance will consolidate taxicabs, limousines, buses, shuttles and non-motorized vehicles into one transportation-for-hire ordinance
 - Allow different modes of transportation-for-hire to compete directly against each other
 - Create a level playing field that is fair for all companies
 - Ensure public safety

Summary of Projects

- Sunset Review
- Carryout Bag Ordinance
- Transportation-for-Hire Ordinance
- ISO Recertification Audit
- Boarding Homes Briefing to Housing Committee
- Chapter 27 Revisions Briefing & Stakeholder Meetings
- Swimming Pools Ordinance Change

- Noise Disturbances by Animals Ordinance Change
- Code Case Management
 System
- New Mobile Devices for field staff
- Mayor's Initiative on Blight
- Dallas Animal Services
 Programs
- Department-wide Fee Study
- Pet Registration Briefing
- Audit by City Auditor's Office

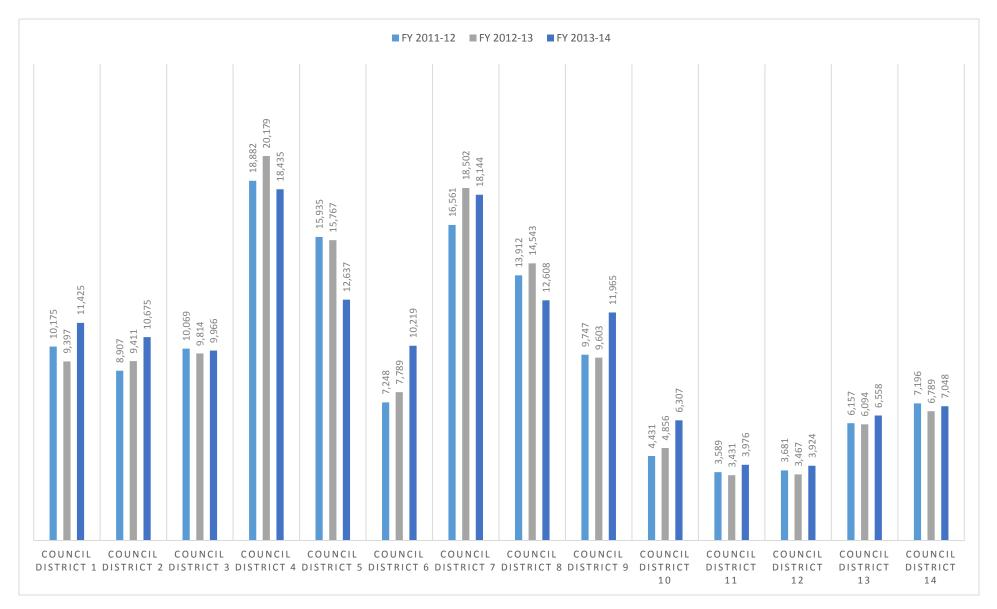
Department of Code Compliance

Quality of Life & Environment Committee January 12, 2015



Customer-Initiated Service Requests Department of Code Compliance

Fiscal Years 2011-12 thru 2013-14



Customer-initiated service requests include all complaints received from the public related to code enforcement (e.g. high weeds, litter, etc.), animal care and control, transportation regulation, food protection, mosquito control, and other matters within the jurisdiction of the Dept. of Code Compliance. Methods by which these customer-initiated SRs are received include: calls to 3-1-1, Mayor and Council Office, City Manager's Office, Code Compliance administration and district offices; electronic requests from: DallasCityHall.com, mobile 3-1-1 app, email, and fax; office walk-in requests and flag-downs.

